

Federal Republic of Germany Green Bond Investor Presentation

September 2021

Agenda

1	Germany's Green Footprint	5
2	Green Bond Framework Overview	15
3	Green Federal Securities in Practice - Eligible Green Expenditures	20
4	Green Federal Securities Execution - Strategy and the Twin Bond Concept	28
5	Selected Case Studies of Eligible Green Expenditures	34
6	Appendix: Contact Persons and Further Information	50



Executive Summary

Climate Protection Policy

- Environmental and climate protection are a top priority in Germany. This has been clearly emphasized once again in the Climate Change Act 2021. The federal government is now pursuing the goal of being climate neutral already by 2045 and is setting ambitious climate targets across a wide range of sectors, nationally and internationally.
- Since 1990, greenhouse gas (GHG) emissions have been reduced by more than 40% (2020). The 2030 objective is to reduce GHG emissions by 65%, the 2045 objective is GHG emission neutrality.

Green Budget Expenditure

- Green Federal securities are part of Germany's sustainability strategy. They strengthen green financial markets and increase the transparency for selected green budget items.
- Indicative amount of eligible green expenditures for 2020 budget: € 14.0 bn (2019: € 12.3 bn), selected from five sectors: (1) transport; (2) international cooperation; (3) research, innovation and awareness raising; (4) energy and industry; (5) agriculture, forestry, natural landscapes and biodiversity.

Green Federal Securities

- Germany will continue to establish a green yield curve with its 4th green bond, a new 10-year
 Green Bund on 8 September
- In 2021, the aggregate annual issuance volume which will be allocated to the green eligible expenditure of the 2020 budget is expected to be € 12.5 bn.
- The unique and innovative twin bond concept makes the 'greenium' transparent and has created a new benchmark in the green bond market.

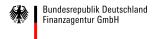
Transaction Overview

Details on the new 10y Green German Federal security				
Auction date	8 September 2021			
Settlement date	10 September 2021 (t+2)			
Maturity date	15 August 2031			
ISIN	DE0001030732			
Coupon	0%			
Auction volume	EUR 3.5 bn (to be tapped by further EUR 3 bn on 20 October 2021)			
Twin bond	10y Federal bond issued on 16 June 2021 (ISIN DE0001102564)			
Country ratings	Aaa/AAA/AAA			
Fact sheet	www.deutsche-finanzagentur.de/en/fact-sheet/sheet-detail/productdata/sheet/DE0001030732/			



1 Germany's Green Footprint

Back to Agenda



Following a Stringent Green Path – Germany's Contribution to the 1.5 Degree Celsius Target

With the United Nations' 2030 Agenda for Sustainable Development and the Paris Climate Agreement, the German Government is pursuing the clear goal of setting the course for a sustainable social and economic system. Climate protection is a core priority, thus, Germany was one of the first countries to submit the long-term low GHG emission development strategy to the UN as required under the Paris Agreement.

In its Climate Action Plan 2050, Germany confirms its ambitious climate targets and also lays down concrete 2030 mid-term targets for the individual sectors, including evaluation, monitoring and updating procedures.

With the Climate Action Programme 2030, a new level of commitment is set in German climate policy, even regulated by law: For the first time, the national climate targets are given legal status with the Climate Protection Act.

Furthermore, the Climate Action Programme paved the way for the Inaugural Green Federal securities. With the innovative twin bond approach, Germany makes a substantial contribution to the growth of the sustainable bond market.

2016
Paris Agreement

Climate Action Plan 2050

Climate Action
Programme 2030
Climate
Protection Act

Green Federal securities

Intergenerational Contract for the Climate

With the amendment to the Climate Change Act in June 2021, the German Government intends to tighten climate regulations and enshrine in law the goal of achieving GHG neutrality by 2045. The aim is to reduce emissions by 65 percent of 1990 levels by 2030.

Greenhouse gas emissions

→ By 2030: 65% less CO2 (previous target 55 %)

→ By 2040: 88% less CO2

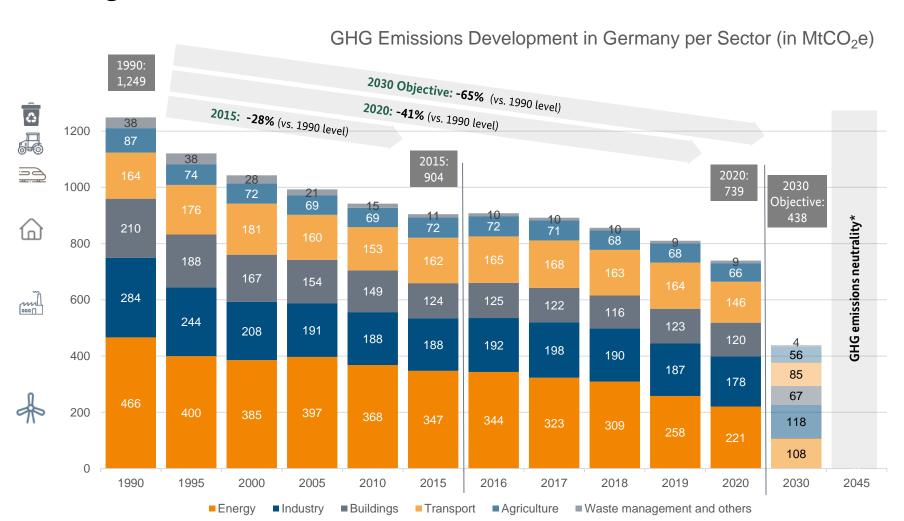
→ 2045: Climate neutrality (previous target 2050)

 Permissible annual CO2 emissions for individual sectors such as energy, industry, transport and buildings to be reduced.



Source: Federal Government (https://www.bundesregierung.de/breg-de/themen/klimaschutz/climate-change-act-2021-1936846)

The Big Picture: Path to Decarbonisation



Source: Umweltbundesamt, 22.07.2021, https://www.umweltbundesamt.de/en; *net zero anthropogenic GHG emissions from all sectors covering all GHG emissions, which means emissions from carbon dioxide as well as other GHG like methane



Focus on Energy Area

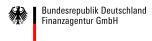


Share of CO ₂ emissions	30% of all CO ₂ emissions in Germany		
2020 achievement	221 MtCO ₂ e (– 53% vs 1990 level)		
2030 target	108 MtCO ₂ e (– 77% vs 1990 level)		

Overview

- Through ambitious targets and regulatory measures, such as the Renewable Energy Sources Act (EEG), GHG emissions in the energy sector have been halved since 1990.
- Full decarbonisation by 2045
 through the gradual transformation of the energy supply towards more renewable energies and energy efficiency.

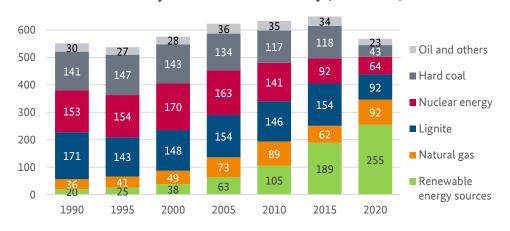
Source: Destatis; kWh: kilowatt hour



Germany's path to the energy system of the future

- No more power from coal by 2038 "Kohleausstieg"
- No more nuclear power by 2022 "Atomausstieg"
- Renewables to generate 65% of Germany's power by 2030

Gross Electricity Production in Germany (in bn kWh)



"Energiewende"

Focus on Industry Area



Share of CO ₂ emissions	24% of all CO ₂ emissions in Germany		
2020 achievement	178 MtCO ₂ e (– 37% vs 1990 level)		
2030 target	118 MtCO ₂ e (– 58% vs 1990 level)		

Overview

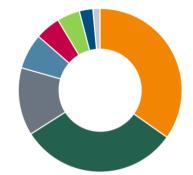
- The decarbonisation of the industrial sector is to be achieved through a comprehensive modernization strategy.
- Industry will become more climatefriendly with increased efficiency, more renewable energies and new production processes (e.g. "green" hydrogen).

Transforming the industry sector

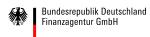
- National decarbonisation programme
- Support for the value chain of electric mobility
- Promoting energy and resource efficiency

Final energy consumption by energy source in industry (2019)

- 34.8% Gas
- 31.3% Electricity
- 13.4% Hard coal
- 7.0% District heating
- 5.0% Others
- 4.5% Renewables
- 2.7% Lignite
- 1.4% Heating oil



Source: BMU, Climate Action in Figures 2021



Focus on Buildings Area

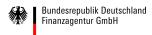


Share of CO ₂ emissions	16% of all CO ₂ emissions in Germany		
2020 achievement	120 MtCO ₂ e (– 43% vs 1990 level)		
2030 target	67 MtCO ₂ e (– 68% vs 1990 level)		

Overview

- The basis for making building and living more climate-friendly is a mix of increased promotion, information and advice, CO₂ pricing and regulatory law, e.g.:
 - Home owners receive a payment for replacing old oil central heating.
 - KfW is extending higher loans for the purchase, restoration or construction of energy-efficient buildings.

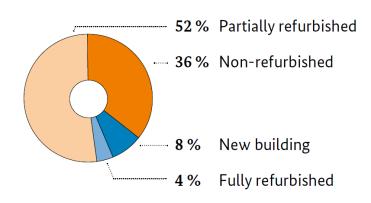
Source: BMU, Climate Action in Figures 2021



Sustainable green housing

- Upgrading heating systems
- Tax incentives for energy upgrades
- Developing energy standards
- Supporting modular upgrades

Share of residential buildings by refurbishment status (2020)



Focus on Transport Area (1/2)



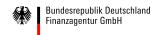
Share of CO ₂ emissions	20% of all CO ₂ emissions in Germany		
2020 achievement	146 MtCO ₂ e (– 11% vs 1990 level)		
2030 target	85 MtCO ₂ e (– 48% vs 1990 level)		

Overview

- With record-high investments into clean and sustainable transportation such as rail, public and non-motorised transport, as well as electro-mobility and alternative fuels (especially hydrogen), transport-related emissions should be cut significantly by 2030.
- Investments in the railway system are both a key area of action in the Climate Action Programme 2030 and a key part of Green Bunds.

New pathways for transportation

- Fundamental and massive overhaul of transport sector
- Increasing the share of passenger and freight rail transport in the modal split
- Increasing the share of the mileage in heavy road haulage of vehicles powered by electricity or electricity-based fuels.
- Expanding the charging infrastructure for electric mobility
- Expanding cycle routes
- Digitalisation of mobility



Focus on Transport Area (2/2)

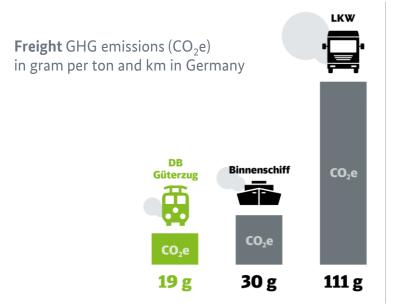




Investment in the railways

Strengthening rail freight transport

Making rail travel more attractive by modernising the rail network



Passengers (long-distance)
GHG emissions (CO₂e) in gram
per person and km in Germany

PKW

Fernverkehr

CO₂e

CO₂e

CO₂e

CO₂e

CO₂e

CO₂e

CO₂e

Source: Deutsche Bahn AG, January 2021



Focus on Agriculture



Share of CO ₂ emissions	9% of all CO ₂ emissions in Germany		
2020 achievement	66 MtCO ₂ e (– 24% vs 1990 level)		
2030 target	56 MtCO ₂ e (– 36% vs 1990 level)		

Sustainable agriculture - a mix of measures to make the sector more climate-friendly

- Sustainable farming
- Conservation and sustainable management of forests and timber use
- Avoiding food waste

Focus on Waste Management and others

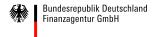


Share of CO ₂ emissions	1% of all CO ₂ emissions in Germany
2020 achievement	9 MtCO ₂ e (– 77% vs 1990 level)
2030 target	4 MtCO ₂ e (– 90% vs 1990 level)

Waste management is at a very high level in Germany already. Waste is collected, separated, reused, recycled or used for energy.

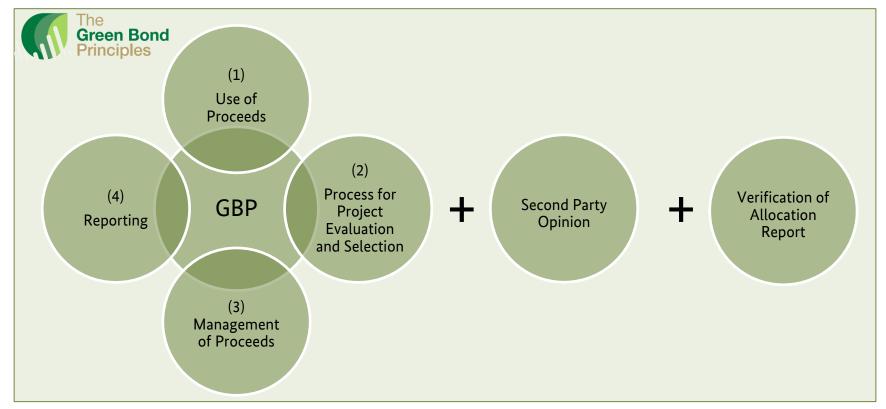
2 Green Bond Framework Overview

Back to Agenda



Overview of the Green Bond Framework

- Germany's Green Bond Framework follows the ICMA's Green Bond Principles ("GBP")
- The Framework is also in line with the key elements of the draft EU Green Bond Standard
- Notably, the six EU environmental objectives and at least 12 out of the 17 UN Sustainable Development Goals are mapped
- A Second Party Opinion as well as a Third Party Verification of the Allocation Report are provided



Use of Proceeds: Five Green Sectors, and Mapping According to the Six EU Environmental Objectives

- Germany's Green Bond Framework provides for five Green Sectors for the use of proceeds. Eligible Green Expenditures within these sectors contribute to the six environmental objectives of the EU Taxonomy Regulation as laid down in the high-level mapping below.
- Germany closely works with the European Commission and Member States to design a credible standard for high quality green bonds that is feasible for all issuer types including sovereigns.
- For the time being, Germany intends to be transparent to the extent possible concerning its alignment with and deviations from the EU Green Bond Standard and the EU taxonomy.

Green Sectors Environmental Objectives	Transport	International cooperation	Research, innovation and awareness raising	Energy and industry	Agriculture, forestry, natural landscapes and biodiversity
Climate change mitigation	√	✓	✓	√	✓
Climate change adaptation	✓	✓	✓		✓
Sustainable use and protection of water and marine resources		✓	✓		√
Transition to a circular economy		✓	✓		
Pollution prevention and control	✓	√	✓		
Protection and restoration of biodiversity and ecosystems		√	✓		√

Project Evaluation, Selection and Reporting

Financial year (federal budget)

Issuance year (green bonds)

Year n-2

Year n-1

Year n

Year n+1

Following years

Expenditures

Issues

Budget
planning and
passing of the
federal budget
of year n-1

Expenditures are made by the respective German ministries Eligible Green
Expenditures for
year n-1 are
selected and
validated (amount
and composition)

Green
Federal securities
are issued

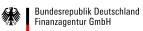
Allocation Reporting on the Final Eligible Green Expenditures Impact Reporting on the Final Eligible Green Expenditures

Reporting



Examples of Impact Reporting Approaches

Sector	Indicative impact report indicators
Transport	 Greenhouse gas emissions avoided (when possible) Length of electrified railway-km Length of newly built railway-km Length of newly built bicycle lanes Final reports about and descriptions of projects
International cooperation	 Greenhouse gas emissions avoided (when possible) Specific reports about the environmental efficiency of the German international cooperation and the mobilisation of private capital Listing of main initiatives and projects and presentation of key examples, and / or a description of mandates of financed multilateral institutions as well as international organisations and funds
Research, innovation and awareness raising	 Standard research indicators Total funding or number of funded projects Lists of main initiatives or presentation of key examples
Energy and industry	 Greenhouse gas emissions avoided (when possible) Reduction of energy consumption, share of renewable energies Specific reports about the climate and environmental efficiency of the subsidies
Agriculture, forestry, natural landscapes and biodiversity	 Specific reports about the climate and environmental efficiency of the GAK-policy (Gemeinschaftsaufgabe Agrarstruktur & Küstenschutz: joint task of agricultural structure and coastal protection)

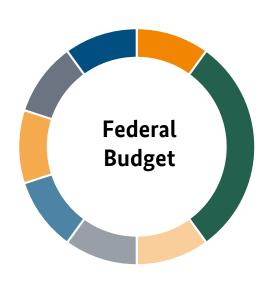


3 Green Federal Securities in Practice - Eligible Green Expenditures

Back to Agenda

The Bigger Picture: Climate protection policy is much more comprehensive

- > German climate and environmental protection policies are very extensive.
- > The federal budget contains a significant amount of green expenditures.
- The reporting for Green German Federal securities provides high transparency regarding the allocated green expenditures.



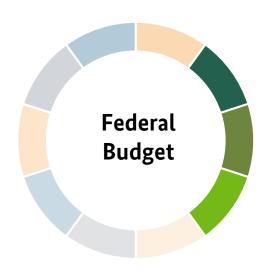
The federal budget contains many more green items than those selected for Green German Federal securities:

- Eligible green expenditures earmarked for the NGEU funding program
- Green expenditures associated with funds raised by the Carbon Pricing Scheme, channeled through the Energy and Climate Fund (EKF)
- Grants to increase energy efficiency in buildings associated with KfW Green Bonds
- Further green expenditures, which are neither earmarked for a green bond program nor part of the EKF

High Level of Transparency and Strict Standards

> Exclusion of double counting:

Expenditures allocated to Green German Federal securities are earmarked for this purpose only, and will not overlap with the use of any other green funding source.



Clear differentiation of green expenditures:

- Measures and budget items proposed by the federal government in the German Recovery and Resilience Plan (DARP) for the NGEU program (e.g. national hydrogen strategy, further development of electric mobility and charging infrastructure for electric mobility) are excluded from the allocation to Green Bunds.
- Only EKF expenditures in the amount financed by the federal budget (including reserves) are taken into account for Green Bunds.
- Federal budget items associated with KfW Green Bonds (grants to increase energy efficiency in buildings) are excluded from the allocation to Green Bunds.

Overview Use of Proceeds: Eligible Green Expenditures (€ mn)

Green Sectors	2020 Indicative	2019 Final	Sector Details	Case Studies
Transport 8,000		7,125.3	Sub-categories: Rail transport / Alternative drive systems and fuels / Public transport / Waterways / Cycling infrastructure	1-3
International cooperation	3,200	2,981.7	Objective: Assist EM and developing economies in their transition towards greater environmental sustainability; Governance: p. 24	4-7
Research, innovation and awareness raising	1,100	625.1	Objective: Support and facilitate knowledge and innovation about climate and environmental matters; eligible items: p. 25	8-11
Energy and industry	1,100	1,198.5	Sub-categories: Energy research / Renew- able energy / Energy efficiency / National Climate Initiative	12
Agriculture, forestry, natural landscapes and biodiversity	600	381.5	Sub-categories: Sustainable agriculture and forestry / Coastal defences and food protection / Protection of ecosystems	13-15
Total	14,000	12,312.1		



Key Sector "International Cooperation"



International cooperation

Expenditure

Eligible programs and projects are targeted at mitigating and adapting to climate change, transitioning towards sustainable energy systems based primarily on renewable energy sources, improving energy efficiency, protecting habitats and biodiversity sustainable use of natural resources and energy, including developing renewable energy generation facilities and sustainable agriculture.

The selection and approval of specific projects is subject to **compliance with German law**, the Guidelines for bilateral Financial and Technical Cooperation and all relevant international agreements and treaties signed by Germany.

Governance safeguards and processes are in place for every type of expenditure to prevent corruption and money laundering in line with European and national legislation and standards.

Social safeguards and processes are in place for every type of expenditure to reduce the risk of forced labor and child labor and to promote and strengthen human rights in developing countries in accordance with European and national legislation and standards.

International support is reported in accordance with internationally agreed guidelines, criteria and reporting cycles, either as official development assistance (ODA) to the OECD Development Assistance Committee (DAC) and/or as climate finance to the EU and United Nations Framework Convention on Climate Change (UNFCCC).



Key Sector "Research, Innovation and Awareness Raising"



Research, innovation and awareness raising

Eligible budget items primarily include:

- Expenditure enabling the development of solutions for combating climate change, for the preservation of ecosystems and biodiversity and for compensating for fluctuations in power grids due to the increasing use of renewable energy sources to generate electricity
- Expenditure enabling research for all renewable energies and energy storage, energy efficiency, power grid and renewable energy integration, energy transition
- Expenditures enabling research related to climate change, biodiversity, nature protection and the environment
- Expenditures enabling research on coasts, oceans and polar areas

In a society making a transition towards a sustainable economy, strong government commitment is essential. Thus, the federal budget contains considerable green expenditures on research, innovation and awareness raising. Including green expenditure on research and innovation in the other four Green Sectors, overall spending in this area is much larger than € 0.6 bn in 2019 and € 1.1 bn in 2020.



Stable Contributions of Eligible Green Expenditures: Breakdown by Green Sector

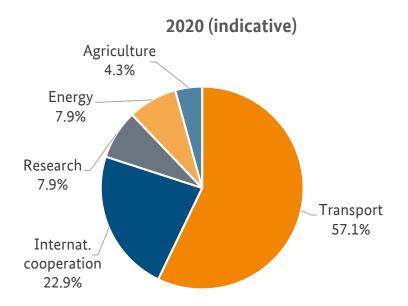
(1) Transport

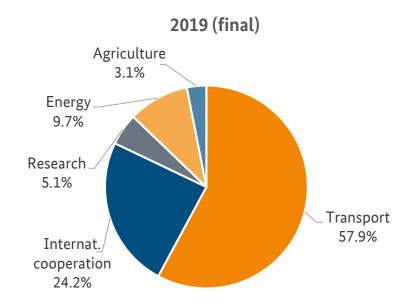
(2) International cooperation

(3) Research, innovation and awareness raising

(4) Energy and industry

(5) Agriculture, forestry, natural landscapes and biodiversity





Stable Contributions of Eligible Green Expenditures: Breakdown by EU Environmental Objective

Climate change mitigation

Climate change adaptation Sustainable use and protection of water and marine resources

Transition to a circular economy

Pollution prevention and control

Protection and restoration of biodiversity and ecosystems





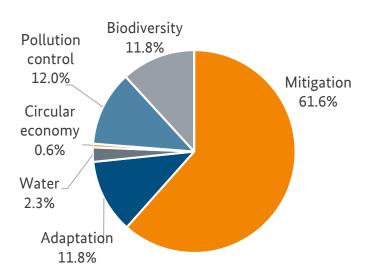




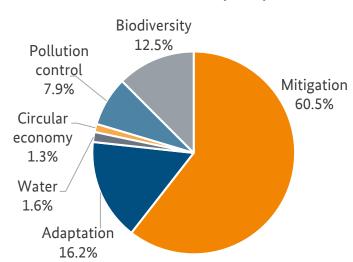




2020 (indicative)



2019 (final)



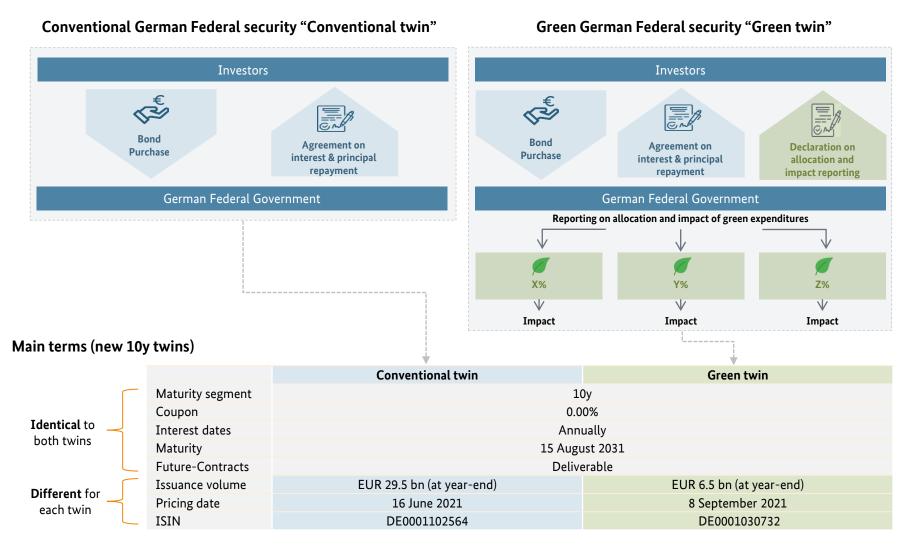
Symbols are taken from "Financing Sustainable Growth", European Union, 2019.



4 Green Federal Securities Execution - Strategy and the Twin Bond Concept

Back to Agenda

Twin Bond Concept



Secondary Market Activity by Finanzagentur Ensures Liquidity

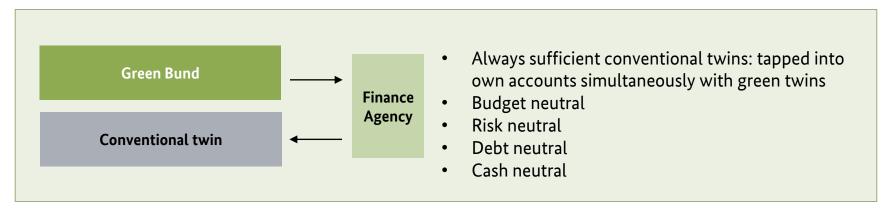
1. Outright ("one-way") sales and purchases



2. Repurchase agreements and securities lending, using the Federal Government's own stock of Green Bunds



3. Combined and debt-neutral sale-and-purchase (switch) transactions: Most powerful tool



The Twins` Performance: Making the ,Greenium' Transparent



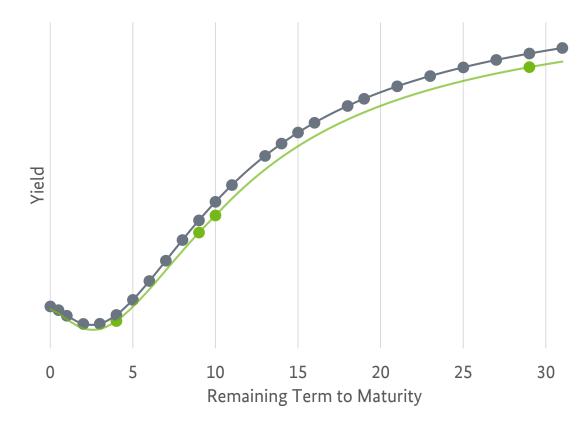
Source: Deutsche Bundesbank, daily reference yields; Greenium = yield spread between green and conventional bond



The Twin Bond Concept Creates a Liquid Curve and Offers a Diversified Maturity Spectrum for Different Investor Types

- Germany will be a permanent issuer of green bonds.
- Liquid green yield curve acts as a reference for the euro area.
- This curve serves different investor type needs, e.g.:
 - Duration considerations
 - Liquidity considerations

Green and conventional Bund Curve (schematic)





Developing Sustainable Finance Markets by Applying the Twin Bond Concept

The twin bond concept ...

- 1 ... transfers the Bund's established market approach to the green segment
- 2 ... creates a liquid curve and offers a diversified maturity spectrum for different investor types
- 3 ... provides full price transparency and allows for outperformance of the green twins
 - will therefore accelerate the development of sustainable finance markets
 - will serve as a catalyst to channel more investments towards a more environmentally friendly economy
 - will attract new investors to the Green Bond market

5 Selected Case Studies of Eligible Green Expenditures

Back to Agenda

Case Study 1: Upgraded line Ulm -Lindau

(1) Transport

Objective

 Increasing rail track speed and capacity for passenger transport

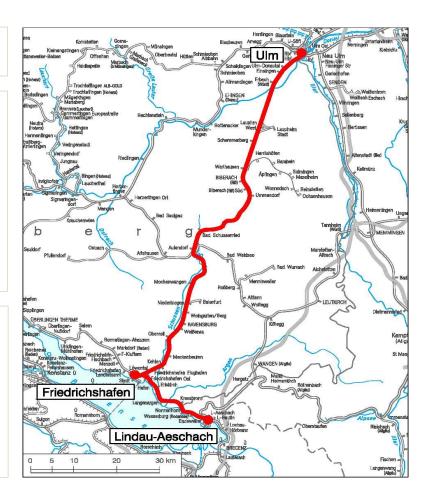
Output and measures

 Ulm-Friedrichshafen railway, also known as Südbahn used to be a non-electrified main line in the state of Baden-Württemberg (built from 1846).

- The route will be upgraded and electrified.
- Additionally, there is an extension to Lindau as part of the "Bodenseegürtelbahn".
- The total length of the route is 127 km.
- The total costs amount to approx. EUR 225 mn.

Achievements

- Extension to Lindau as part of the "Bodenseegürtelbahn"
- The rail tracks are prepared for train speeds up to 160 km / h
- The project is being carried out since 2015 (preparation), construction has started in March 2018 and it is expected that the process can be completed by December 2021



Source: Deutsche Bahn AG, 2020, Neubaustrecke Ulm-Lindau





Case Study 2: MariData - Comprehensive Technologies for Ship Energy Management

(1) Transport

Objective

- Reduction of GHG emissions from ships
- Compliance with regulations of the International Maritime Organisation (IMO)
- Development, improvement and classification of modules for ship energy management using a combination of state-of-the-art maritime technologies and experience as well as AI-based instruments and methods for a holistic ship energy management
- The focus is on the fuel consumption for the entire shipping

Output and measures

- A reduced energy demand on ships of at least 10% is expected
- A potential of CO₂ reduction of about 95 million tonnes per year for the entire shipping
- The project is being carried out between Dec. 2020 and Nov. 2023
- Federal funding is EUR 7.2 mn

Selected project partners

 Hamburg Ship Model Basin, Development Centre for Ship Technology and Transport Systems (DST), Friendship Systems, Technical University of Berlin, Hamburg University of Technology, University of Lübeck, Flensburg University of Applied Science, 52°North, Carl Büttner Shipmanagement, AVL Germany, AVL Software & Functions

Source: MariData







Case Study 3: Bicycle Lanes (National Cycling Plan)

(1) Transport

Objective

• Ensuring more, better and safer bicycle traffic by 2030

Output and measures

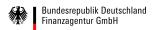
- Both the number and the length of the routes covered by bicycles should grow by 50% to 180 routes per person and year by 2030 with an average distance of 6 km per route
- In order to achieve this goal, the Federal government is funding fast cycling routes ("Radschnellwege"), initially with EUR 25mn annually

Achievements

- In 2020, 113 km of cycle paths were completed, resulting in cycle paths on approx. 14,600 km of federal highways in the federal government's construction load
- Radschnellwege are already built for instance between Frankfurt and Darmstadt or along the Ruhr in Gelsenkirchen
- Germany's National Cycling plan 3.0 will be launched in 2021



Source: Radschnellwege bringen Fahrradfahrer zügig & sicher ans Ziel! (BMVI, 2020); photo: Max Bender





Case Study 4: Renewable Power Plant - India

(2) International cooperation

CHINA

Calcutta

Objective

 Provision of a development loan to the "West Bengal State Electricity Distribution Company Limited" (WBSEDCL) to increase the generation of electricity from renewable energies, feeding into the power grid in West Bengal. Therefore, additional capacities for solar PV will be installed.

Output and measures

- Total investment: EUR 94 million
- German federal subsidy: EUR 4.7 million
- The project is being carried out until Dec. 2027 (expected)

Achievements

- Newly installed energy production capacity maximally achievable under optimal conditions at a given point in time: 125 MW
- Newly produced energy from installed renewable sources per year: 175,000 MWh
- Reduction of 163,000 tons CO2 emissions per year

Project partner

• The project is implemented by **KFW**

me: Mumbai

New Delhi

INDIA

PAKISTAN.

Source: Renewable Energy in India, KfW





Case Study 5: Energising Development (EnDev)

(2) International cooperation

Objective

 Promotion of climate-friendly access to energy for households, social infrastructure and MSMEs in Africa, Asia and Latin America



Achievements

- From the project start in 2005 until 2020, access to climate-friendly energy was achieved for 23.8 million people (920,000 in 2020), 28,500 social infrastructures (1,096 in 2020), and 73,550 micro, small and medium-sized enterprises (19,688 in 2020)
- Carbon emissions savings directly linked to EnDev's interventions accumulate to 16.9 million tonnes of CO₂e (2.38 million t CO₂e in 2020) and have continuously increased
- Rigorous monitoring and verification system based on data collection on country level, quality checks, external verification, and aligned with international standards and methodologies.
- GIZ **Safeguards & Gender** system applied (incl. environmental assessments, peace and conflict analysis, gender analysis)
- Multi-Donor Partnership co-funded by Germany (financial share of 25%), the Netherlands, Norway, and Switzerland and other co-funding partners
- German federal funding in 2020: EUR 24 million

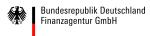
Project partner

- EnDev is implemented by
- Website: <u>www.endev.info</u>



in cooperation with other implementing organizations

Source: Energising Development, GIZ





Case Study 6: Green Climate Fund (GCF)

(2) International cooperation

the central multilateral instrument of international climate finance under the UN Framework Convention on Climate Change (UNFCCC)

Objective

• The aim of the GCF is to support developing countries with particularly transformational projects for low-emission and climate-resilient development.

Output and measures

• The fund provides grants, loans, equity and guarantees for mitigation and adaptation measures.

Achievements

- 173 projects in more than 100 countries have been approved with a GCF financing of USD 8.4 billion.
- Supported projects include the large-scale development of renewable energies, the implementation of climate-friendly mobility concepts, innovative protective measures against storm surges, and the development of early warning systems against severe weather.
- The fund's projects are expected to save about 1.8 billion tonnes of CO₂.
 498 million people are expected to benefit from increased climate resilience through GCF adaptation projects.
- Germany contributed EUR 195 million to the GCF in 2020.

Project partner

• The GCF has accredited 103 national and international implementing organisations including KfW and GIZ.



Source: Green Climate Fund (https://www.greenclimate.fund/) and BMZ (https://www.bmz.de/en/development-policy/climate-change-and-development/climate-financing/gruener-klimafonds-60492)





Case Study 7: SAGEN

South African - German Energy Programme Promotion of a Diverse and Inclusive Energy Transition (2) International cooperation

Objective

• The project advises the national electricity utility and municipal distribution companies on the grid integration of renewable energies (RE) and supports selected municipalities regarding energy efficiency (EE) measures

Achievements

- In total, the project contributed to emission reductions of 228,051 tonnes of CO₂ in 2020.
- Since 2012, about 5 GW of utility-scale renewable energy has been integrated into the grid with nearly 1 GW in 2020 alone.
- In 2020, 15.6 MW of newly installed capacity of wind, solar PV and CSP plants can be attributed to SAGEN.
- The project also helped reduce electricity consumption in municipalities by a total of 20 GWh per year through EE measures such as municipal EE management systems, EE measures in the water sector, LED street lighting, etc.
- 71 municipalities are or have been supported in introducing processes and structures to support the use of RE systems in behind-the-meter-applications. "Small-Scale Embedded Generation" has produced an estimated 1,261 GWh in 2020.
- In 2020, funds of EUR 2.62 million were implemented.

Project partner

- SAGEN is implemented by GIZ
- Website: www.sagen.org.za

Source: www.sagen.org.za; CSIR Energy Centre; photos: GIZ, Glenn McCreath









Case Study 8: DigitaldruckMobil

(3) Research, innovation and awareness raising

Objective

- Small and medium-sized enterprises (SMEs) are pioneers in technological progress. The "KMU-innovativ" funding initiative supports cutting-edge research in German SMEs
- In this specific project, significant energy savings through the development of a mobile digital printing device which is supposed to replace thermal marking processes are funded
- The aim is to achieve energy savings of up to 50 GWh / year in Germany and up to 125 GWh / year in Europe

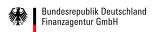
Output and measures


- As a result, a functional printing system model with software and a mobile hand-held printing device with a printing height of up to 50 mm and a high-resolution print head has been developed, which will be further enhanced in order to allow for series production and market introduction after the research project has been completed
- Federal subsidy 2019: EUR 0.3mn
- The project was carried out between July 2017 and June 2020

Selected project partners

 SMEs like Tippl GmbH (mechanics), MREletronik Gmbh & Co. KG (electronic control system) and LNT Automotion GmbH (software development)

Source: KMU-innovativ; photo: Rob Wingate







Case Study 9: Kopernikus Project SynErgie

(3) Research, innovation and awareness raising

Objective


- With an increasing share of renewable energies, fluctuations in the power grid increase considerably. This project investigates how industry may help to compensate for these fluctuations by flexibly adapting its demand to the electricity supply.
- Industry has the potential to significantly offset fluctuations in the power grid. If renewables like wind and sun do not provide enough energy, industry can adjust its electricity demand and reduce electricity consumption until more electricity is available again (demand side management).

Output and measures

- SynErgie determined how much energy the German industry could either use more/less in the event of grid fluctuations.
- Germany's largest private electricity consumer is the aluminium manufacturer TRIMET (~1% of Germany's annual electricity demand). Through the project, an approach has been developed for the company to increase or decrease its electricity consumption by 22.5 megawatts for up to two days corresponding to the output of around 25,000 three-person households.
- Federal subsidy 2019: EUR 11mn; 2020: EUR 9.3mn

Selected project partners

 University of Stuttgart, Fraunhofer Gesellschaft, Linde GmbH, UPM GmbH, TRIMET Aluminium SE, Siemens AG, Software AG, Covestro AG, Naturschutzbund Deutschland



Source: Kopernikus; photo: TRIMET's flexible aluminium furnaces (SynErgie/TRIMET)





Case Study 10: Solar Energy Use for Storage, Fuels and Industry (Projects PEGASUS, BaSiS)

(3) Research, innovation and awareness raising

Objective

- Processing sulphur as one of the most important raw materials for chemical industry by means of solar energy (PEGASUS)
- On-demand solar power generation using sulphur storage technologie (BaSiS)
- Long-term storage solutions to replace fossil power plants 24/7

Output and measures

- Novel power cycle combining a CSP plant with a sulphur storage system for 24 hours baseload operation
- Demonstrate a thermo-chemical sulphur storage cycle to permanently and efficiently store solar energy in chemical form as elemental sulphur at a 30 times higher energy density than today's molten salt systems
- Direct combustion of sulphur in gas turbines for highly efficient renewable energy recovery
- Product SO2 can be used for sulphuric acid production and for hydrogen production

Project partners

• DLR, in cooperation with KIT, BrightSource (and others)

DLR

Deutsches Zentrum für Luft- und Raumfahrt

German Aerospace Center



Source: DLR Solar Towers in Jülich © DLR





Case Study 11: CoBra

High Temperature Heat Pumps based on the Brayton Process located in Cottbus

(3) Research, innovation and awareness raising

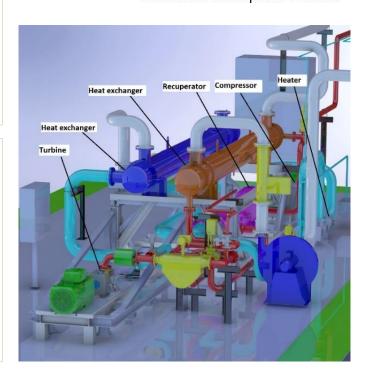
Objective

- In 2015 industrial demand for process heat was about 20% of the overall energy consumption in Germany. There is significant need in CO₂-neutral process heat in the range of 150-500°C. Market cannot provide heat pumps with adequate performance.
- Objective is the development, upscaling and integration of CO₂-neutral high temperature heat pumps in energy intensive processes of several industries (chemistry, petrochemistry, iron, steal, paper, food, cement, aluminium)

Output and measures

- Demonstrator high temperature heat pump (HTHP) in 2024 operational at DLR Cottbus
- Development of necessary turbo components
- Accompanying research will identify options for operating scenarios
- Virtual model of the HTHP and its embedding in the industrial processes
- Electrification of the industrial process heat demand up to 500 °C could result in CO₂ savings equal to the current Switzerland's CO₂ emissions





Source: DLR, CAD scheme of the first test facility for a HTHP





Case Study 12: SINTEG

Smart Energy Showcases – Digital Agenda for the Energy Transition

(4) Energy and industry

Objective

 SINTEG addressed the challenge of preparing the electricity grids for the demands of volatile power generation, which goes hand in hand with a high share of renewable energies and aims to develop model solutions for smart interplay in the production of renewable energy, the use of existing grids, energy consumption and energy storage.

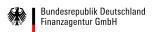
Output and measures

- Safe and efficient grid operation with high shares of renewable energies
- Utilisation of efficiency and flexibility potentials (on the market and grid side)
- Efficient and secure interaction of all actors in the smart grid
- More efficient use of the existing grid structure

Achievements

- From 2016 to 2020, over 300 companies, research institutions and municipalities tested the digital energy future.
- They identified challenges and developed solutions for the next steps of the energy transition. The results of the model projects are now being compiled.

Source: https://endev.info/







Case Study 13: Project PROMAR (Prevention of Marine Litter in the Caribbean Sea)

(5) Agriculture, forestry, natural landscapes and biodiversity

Objective

 Promoting Circular Economy Solutions in the Dominican Republic, Costa Rica and Colombia to reduce marine litter

Output and measures

- Implementation of monitoring systems at a local level for monitoring the input of litter into the sea;
- Design and implementation of circular economy solutions to reduce marine litter;
- Capacity building with political partners for implementing extended producer responsibility and the circular economy solutions developed in the project;
- Raising awareness about ways to avoid marine litter;
- Sharing of project results with other Latin American and Caribbean countries.

Project partners

- Project lead: adelphi research gGmbH
- Project partners: Parley República Dominicana SRL, CEGESTI, Centro de Producción Más Limpia y Tecnologías Ambientales (CNPML) Colombia, Associação Brasileira de Empresas de Limpeza Pública e Resíduos Especiais (ABRELPE).



Source: Grant Programme against Marine Litter, Project Overview, PROMAR; photo: Bo Eide





Case Study 14: Project InsHabNet – Insects, Habitat, Network

(5) Agriculture, forestry, natural landscapes and biodiversity

Objective

 Development of protection strategies for endangered insect populations of habitats in a fragmented landscape



- For this project, forests of different sizes, hedges, avenues and individual trees have been selected in a central study area (mainly Rostock district, Güstrow forest offices) in Mecklenburg-Western Pomerania
- In 2019 and 2020, the occurrence of beetles and moths in the various structural elements has been analysed
- Linear structures such as pipeline routes and their potential for biotope-connecting and insect support will be examined
- Well-known scientists and experienced specialists support the project team
- The project is being carried out between January 2019 and December 2021







Source: Source: BMEL Förderprojekt InsHabNet (Landesforst Mecklenburg-Vorpommern, 2019); https://www.wald-mv.de/Forstbehoerde/Forstliches-Versuchswesen/Forschungskooperation-und-Projekte/; photos: I. Brunk; U. Gehlhar; S. Poeppel





Case Study 15: Project MemoryForest

(5) Agriculture, forestry, natural landscapes and biodiversity

Objective

• Increase the acceptance of none-active forestry and motivate the local population to actively work for forest on their doorstep



 While forests in Germany are sustainably managed, forests which are dedicated to free development also significantly contribute to climate protection and biodiversity. Currently 2.8% of them are permanently secured, however, increase up to 4.0% within the next decade is envisioned.

 As part of the project, environmental education measures in schools, information and dialogue events and further training of multipliers are carried out in five model regions. The events are targeted at citizens, forest owners and political decision-makers.

Project partners





Source: https://www.speicherwald.de/









6 Appendix: Contact Persons and Further Information

Back to Agenda

Contact

Bundesrepublik Deutschland - Finanzagentur GmbH

(German Finance Agency)

Members of the Executive Board:

Dr. Tammo Diemer Dr. Jutta A. Dönges

Olof-Palme-Str. 35 60439 Frankfurt / Main

+49 69 25 616 - 0

www.deutsche-finanzagentur.de

Investor Relations at Finanzagentur

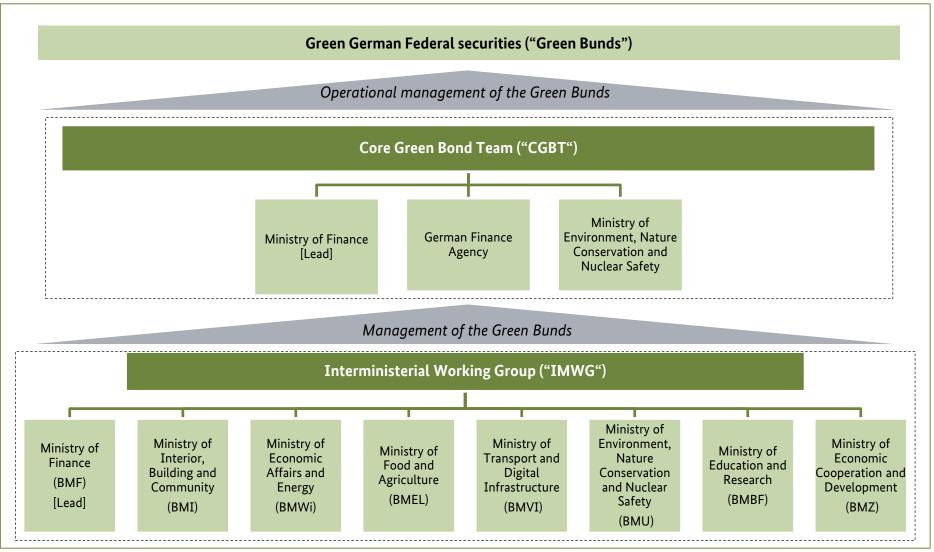
Alexandra Beust (Head) +49 69 25 616 - 1365 alexandra.beust@deutsche-finanzagentur.de

Steffen Becker +49 69 25 616 - 1428 steffen.becker@deutsche-finanzagentur.de

Bloomberg: **BUND <GO>** / Refinitiv: **BUND**

inst@deutsche-finanzagentur.de

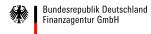
Governance of the Green Federal Securities



Issuance calendar 2021: Nominal German Government securities

Issuance Outlook of the Federal Government 2021 (€ bn)*															
Security	Share	Annual Change € bn	Volume € bn	Q1 2021			Q2 2021			Q3 2021			Q4 2021		
				Jan	Feb	Mar	Apr	May	June	July	Aug	Sep	Oct	Nov	Dec
Schatz 2Y	13.4%	8	64	6	6	5	5	6	5	5	6	5	5	6	4
Bobl 5Y	10.2%	9	49	5	4	4	4	4	4	5	4	4	4	4	3
Bobl/g 5Y	0%	-5	0												
Bund 7Y	5.0%	2	24				4		4	4	3	3	3	3	
Bund 10Y	10.0%	-1	48	5+4	4	4	4	4	5	4	4	4		3	3
Bund/g 10Y	1.4%	0	6.5									3.5	3		
Bund 15Y	4.8%	0.5	23			3+2.5	2.5	2.5	2.5	2.5		2.5	2.5	2.5	
Bund 30Y	3.7%	-1.5	12	1.5	1.5	1.5	1.5		1.5	1.5	1	5.5	1	1	
Bund/g 30Y	1.3%	6	6					6							
Capital market	49.7%	18	238		57			65.5			67.5			48	
Bubill	50.3%	60	241	21	20	20	20	20	20	20	20	20	20	27	13
Money market	50.3%	60	241		61			60			60			60	
Year total € bn:			479	42.5	35.5	40	41	42.5	42	42	38	47.5	38.5	46.5	23
			<i></i>	118		125.5		127.5			108				

Auctions & syndicates ("Syn"); new issues orange shaded, syndicates blue patterned, else reopenings; June 2021



"A Roaring Success": Green Federal Securities 2020

Global Capital

Most Impressive Government Green/SRI Bond Issuer and Green Bond of the Year



"Germany, as the de facto issuer of the safe asset of choice in euros, took the opportunity [...] to prove that green bonds do indeed trade more tightly than conventional bonds."

"a template for sovereigns to ensure the liquidity of their sovereign curves while stepping into the green bond market"

Environmental Finance

Green bond of the year – Sovereign



"adds new concepts into traditional green bonds, such as twin-bond concept, greenium, and international cooperation as one of the use of proceeds"

CBI

Largest Green Sovereign Bond in 2020



"innovative approach [...] has created a benchmark for the green bond entire market"

"success of Germany's inaugural [...] sovereign has helped heighten investor demand and market interest in sovereign bonds overall"

IFR

Euro Bond of the Year *and*Sustainable Bond of the Year



"milestone in sustainable finance as its innovative twin-bond structure finally made it possible to measure the elusive green premium or "greenium" in a benchmark deal that also created a liquid green curve as a reference rate for European markets"



German Twins: Outstanding and Planned

	<u>ISIN</u>	issued / planned	<u>outstanding</u>	<u>coupon</u>	<u>weblinks</u>			
Maturity 10.10.2 0	025		as of 08.09.2021					
Bobl S182	DE0001141828	08.07.2020	€ 25.0 bn	0%	fact sheet			
Green Bobl	DE0001030716	04.11.2020	€ 5.0 bn	0%	<u>fact sheet</u> <u>press release auction</u> <u>allocation report</u>			
Maturity 15.08.20	030							
10Y Bund	DE0001102507	17.06.2020	€ 30.5 bn	0%	fact sheet			
10Y Green Bund	DE0001030708	02.09.2020	€ 6.5 bn	0%	<u>fact sheet</u> <u>press release syndicate</u> <u>allocation report</u>			
Maturity 15.08.2031								
10Y Bund	DE0001102564	16.06.2021	€ 16.5 bn	0%	<u>fact sheet</u>			
10Y Green Bund	DE0001030732	08.09.2021	€ 3.5 bn	0%	<u>fact sheet</u>			
Maturity 15.08.2050								
30Y Bund	DE0001102481	21.08.2019	€ 29.0 bn	0%	fact sheet			
30Y Green Bund	DE0001030724	11.05.2021	€ 6.0 bn	0%	<u>fact sheet</u> press release syndicate			



Disclaimer

IMPORTANT: By listening and/or attending the presentation (the "Presentation") you are deemed to have taken notice of the following limitations.

The Federal Republic of Germany represented by the Federal Ministry of Finance which itself is represented by Bundesrepublik Deutschland – Finanzagentur GmbH ("Finanzagentur") prepared this document solely for use in connection with the Presentation. It is furnished solely for your information. Neither the Presentation nor this document constitutes an offer or a solicitation of an offer to purchase or subscribe to any securities in any jurisdiction. Further, the Presentation and this document do not constitute investment advice. This document may not be printed, downloaded or otherwise copied or distributed. Neither the Presentation nor this document nor anything in it shall form the basis of, or be relied upon in connection with, any contract or commitment whatsoever.

The Presentation and this document contain certain forward-looking statements and forecasts which reflect the current views of Finanzagentur with respect to certain future events. Forward-looking statements are statements that do not relate to historical facts or events or to facts or events as of the date of the Presentation. Such forward-looking statements involve risks and uncertainties, as they relate to future events. All forward-looking statements included herein are based on assumptions, uncertainties and other factors, the occurrence or non-occurrence of which is outside Finanzagentur's control and are made to the best of Finanzagentur's present knowledge.

Neither Finanzagentur nor any of its directors, officers, employees and advisors nor any other person shall have any liability whatsoever for any direct or indirect losses arising from or are related to any use of the Presentation or this document. While Finanzagentur has taken all reasonable care to ensure that the facts stated in the Presentation and this document are accurate and that the opinions contained in it are, to the best of its knowledge, fair and reasonable, the Presentation and this document are selective in nature. Any opinions expressed in this presentation are subject to change without notice and neither Finanzagentur nor any other person is under any obligation to update or keep current the information contained in this presentation.

The distribution of this document may be unlawful in certain jurisdictions. Consequently, persons into whose possession this document comes are obliged to assess whether they are permitted to possess this document.